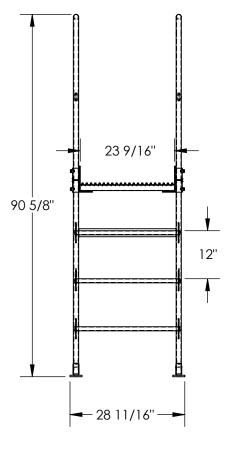
## CROSS OVER LADDER, VERTICAL - COLV-4-46-20 APPROX WEIGHT: 220.44 lbs. \*\*\* ANY ADDITIONS, DELETIONS, OR OMISSIONS MUST BE CORRECTED ON THIS DRAWING AS THIS DRAWING WILL BE CONSIDERED ALL INCLUSIVE \*\*\*

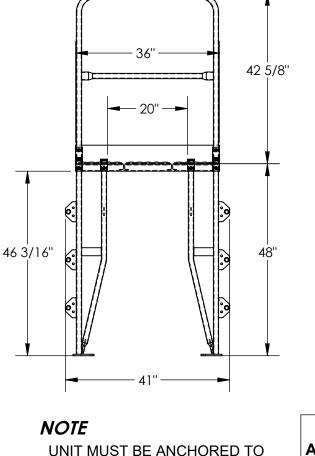
APPROX WEIGHT: 220.44 lbs. DOES NOT INCLUDE WEIGHT OF POWER OR PACKAGING!!!

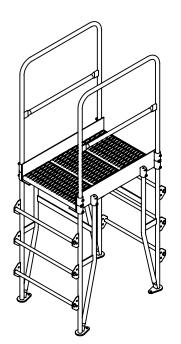
ALL GRAPHICS PROVIDED ARE FOR REFERENCE ONLY. IF CERTAIN DIMENSIONS ARE CRITICAL PLEASE VERIFY THOSE DIMENSIONS WITH YOUR SALESPERSON



## STANDARD FEATURES

MODEL NUMBER IS COLV-4-46-20 **OVERALL SIZE IS** 28 11/16"W x 41" L x 90 5/8" H CLEARANCE SPAN IS 20" x 46 3/16" TOP PLATFORM HEIGHT IS 48" STEP HEIGHT SPACING IS 12" STEP & PLATFORM WIDTH IS 23 9/16" HANDRAIL HEIGHT IS 42 5/8" PLATFORM LENGTH IS 36" ALL PLATFORM STEPS ARE SERRATED STEEL TOP HALF OF STEPS COVERED IN GRIP MATERIAL KNOCK DOWN HANDRAILING (UNIT SHIPS KNOCKED DOWN, ASSEMBLY REQUIRED) **ÙNIFORM CAPACITY IS 500 LBS** TOUGH BAKED IN POWDER COATED YELLOW FINISH





## DIMENSION TOLERANCE ± 1/4"

I, THE UNDERSIGNED, AGREE THAT THE PRODUCT AS REPRESENTED SATISFIES DESIGN AND DIMENSION REQUIREMENTS. I ALSO ACKNOWLEDGE MY DUTY TO Α CONFIRM PRODUCT AND INSTALLATION Ρ THE FLOOR!!! COMPLIANCE WITH ALL APPLICABLE FEDERAL, STATE Ø9/16" MOUNTING HOLES Ρ AND LOCAL REGULATIONS AND STANDARDS. **4 TOTAL MOUNTING HOLES** R ANY MODIFIED UNITS ARE NON-RETURNABLE PER STANDARD UNIT 0 [] As drawn [ ] As marked **1 MOUNTING HOLE PER CORNER** V BRACKET Α Signed: Date: L Printed Name: SPECIAL FEATURES LEAD TIME WILL START UPON RECEIPT OF SIGNED APPROVAL DRAWING DISTRIBUTOR'S NAME: P.O.# NONE Х FOR INTERNAL USE ONLY **PROJECT SIGN OFF** VESTIL MANUFACTURING W.O.# Х SALES DRAWN BY: BCN DATE: 5/2<u>1/2018</u> SALES: X ENG. REFERENCE: X SCALE: 1:24 FILE NAME: FAB. QUOTED LEAD TIME: ¥ QUOTE # 44-007-606 POWER Х