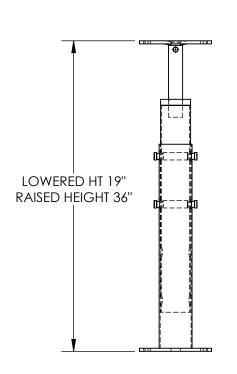
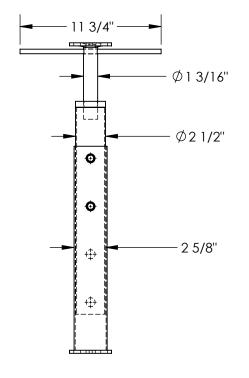
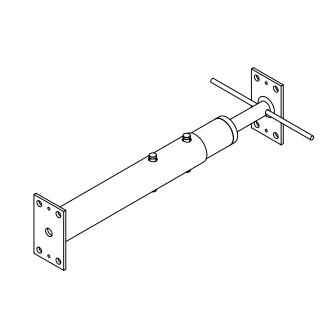
BASEMENT FLOOR JACK - FJB-36

APPROX WEIGHT: 13 lbs.

*** ANY ADDITIONS, DELETIONS, OR OMISSIONS MUST BE CORRECTED ON THIS DRAWING AS THIS DRAWING WILL BE CONSIDERED ALL INCLUSIVE ***
ALL GRAPHICS PROVIDED ARE FOR REFERENCE ONLY. IF CERTAIN DIMENSIONS ARE CRITICAL PLEASE VERIFY THOSE DIMENSIONS WITH YOUR SALESPERSON







STANDARD FEATURES

MODEL NUMBER IS FJB-36 LOWERED HEIGHT: 19"

LOWERED HEIGHT CAPACITY: 9738 LBS

RAISED HEIGHT: 36"

RAISED HEIGHT CAPACITY: 6863 LBS

RED OXIDE FINISH

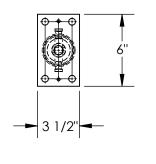
ALL WELDED STEEL CONSTRUCTION

TELESCOPIC DESIGN W/ REMOVEABLE PINS

END PAD INCLUDES SCREW & TURNING BAR FOR HEIGHT ADJUSTMENT

SPECIAL FEATURES

NONE



IT IS THE CUSTOMERS RESPONSIBILITY TO MAKE SURE THAT THIS UNIT COMPLIES WITH ALL SAFETY LAWS CODES AND REGULATIONS

DIMENSION TOLERANCE ± 1/2"

	I, THE UNDERSIGNED, AGREE THAT THE PRODUCT AS						
	REPRESENTED SATISFIES DESIGN AND DIMENSION						
A	REQUIREMENTS. I ALSO ACKNOWLEDGE MY DUTY TO						
Р	CONFIRM PRODUCT AND INSTALLATION						
<u>-</u>	COMPLIANCE WITH ALL APPLICABLE FEDERAL, STATE						
P R	AND LOCAL REGULATIONS AND STANDARDS.						
K	ANY MODIFIED UNITS ARE NON-RETURNABLE						
0	[] As drawn [] As marked						
V	[] As diawii						
Α	Signed: Date:						
-	Drinted Name:						

		LEAD TIME WILL START L	JPON RECEIP	PT OF SIGNED I	APPROVAL DRAW	′ING
<i>OR INTERNAL USE ONLY</i> PROJECT SIGN OFF					P.O.# X	
SALES		VESTIL MANUFA		_	W.O.# X	
ENG.		DRAWN BY: C.CLEMENS	DATE: 7/2		SALES: X	
FAB.		reference: X		SCALE: 1:8	FILE NAME:	
OWER		QUOTED LEAD TIME: χ	QUOTE #		13-007-011	