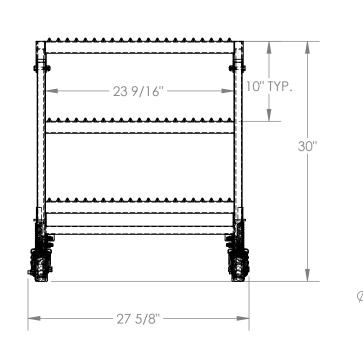
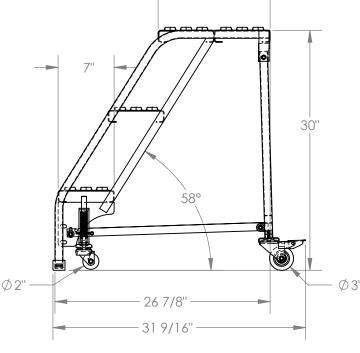
## STANDARD SLOPE LADDER, NO HANDRAIL, 3-STEP, GRIP STRUT - LAD-PW-26-3-G-NHR


NOTE

APPROX WEIGHT: 58.53 lbs. DOES NOT INCLUDE WEIGHT OF POWER OR PACKAGING!!!

\*\*\* ANY ADDITIONS, DELETIONS, OR OMISSIONS MUST BE CORRECTED ON THIS DRAWING AS THIS DRAWING WILL BE CONSIDERED ALL INCLUSIVE \*\*\* ALL GRAPHICS PROVIDED ARE FOR REFERENCE ONLY. IF CERTAIN DIMENSIONS ARE CRITICAL PLEASE VERIFY THOSE DIMENSIONS WITH YOUR SALESPERSON







**DIMENSION TOLERANCE ± 1/4"** 

## STANDARD FEATURES

MODEL NUMBER IS LAD-PW-26-3-G-NHR OVERALL WIDTH IS 27 5/8" USABLE WIDTH IS 23 9/16" OVERALL LENGTH IS 31 9/16" USABLE LENGTH IS 26 7/8" **OVERALL HEIGHT IS 30"** PLATFORM HEIGHT IS 30" NONE COLOR IS VESTIL BLUE STEP TYPE IS GRIP STRUT CLIMB ANGLE IS 58° STEP DEPTH IS 7" PLATFORM DEPTH IS 14" MAX CAPACITY IS 350 LBS FRONT Ø2" DIRECTIONAL SPRING-LOADED SWIVEL CASTERS **REAR Ø3" SWIVEL LOCK CASTERS** 

## I, THE UNDERSIGNED, AGREE THAT THE PRODUCT AS REPRESENTED SATISFIES DESIGN AND DIMENSION REQUIREMENTS. I ALSO ACKNOWLEDGE MY DUTY TO CONFIRM PRODUCT AND INSTALLATION COMPLIANCE WITH ALL APPLICABLE FEDERAL, STATE Α SOME ASSEMBLY REQUIRED Ρ Ρ AND LOCAL REGULATIONS AND STANDARDS. R ALL SPECIAL UNITS ARE NON-RETURNABLE 0 [ ] As marked [ ] As drawn SPECIAL FEATURES V Α Signed: Date: L LEAD TIME WILL START UPON RECEIPT OF SIGNED APPROVAL DRAWING .... ₽.0.# X DISTRIBUTOR'S NAME: FOR INTERNAL USE ONLY PROJECT SIGN OFF W.O.# X VESTIL MANUFACTURING SALES SALES: X DATE: 9/1/2015 DRAWN BY: **B.NOTHNAGEL** ENG. REFERENCE: X SCALE: 1:12 FILE NAME: FAB. QUOTED LEAD TIME: X QUOTE # 44-007-431 POWER Х