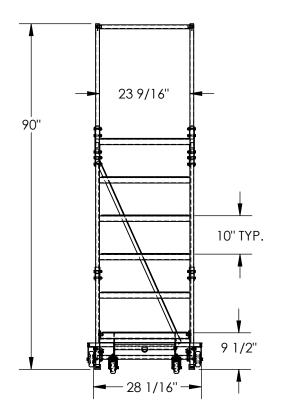
STANDARD SLOPE LADDER, 6-STEP, PERFORATED - LAD-PW-26-6-P APPROX WEIGHT: 152.24 lbs. Does not include weight of power

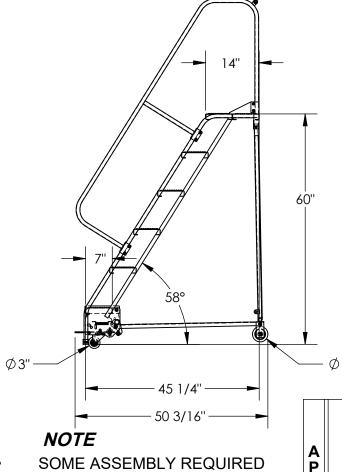
*** ANY ADDITIONS, DELETIONS, OR OMISSIONS MUST BE CORRECTED ON THIS DRAWING AS THIS DRAWING WILL BE CONSIDERED ALL INCLUSIVE *** ALL GRAPHICS PROVIDED ARE FOR REFERENCE ONLY. IF CERTAIN DIMENSIONS ARE CRITICAL PLEASE VERIFY THOSE DIMENSIONS WITH YOUR SALESPERSON



STANDARD FEATURES

MODEL NUMBER IS LAD-PW-26-6-P **OVERALL WIDTH IS 28 1/16"** USABLE WIDTH IS 23 9/16" **OVERALL LENGTH IS 50 3/16" USABLE LENGTH IS 45 1/4" OVERALL HEIGHT IS 90"** PLATFORM HEIGHT IS 60" STEP TYPE IS PERFORATED CLIMB ANGLE IS 58° STEP DEPTH IS 7" PLATFORM DEPTH IS 14"

TOUGH BAKED IN POWDER COATED BLUE FINISH BOTTOM STEP IS TOUGH BAKED IN POWDER COATED YELLOW FINISH MAX CAPACITY IS 350 LBS FRONT WHEEL IS SWIVEL, SIZE IS Ø 3" REAR WHEEL IS RIGID. SIZE IS Ø 4"



TOOL TRAY SOLD SEPARATELY

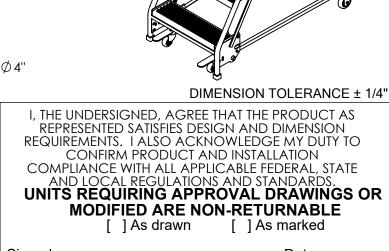
Ρ

R

0

SPECIAL FEATURES

NONE



	[] As drawn	[] As marked		
Signed:		Date:		
	LEAD TIME WILL START UPON RECEIPT			

		OF SIGNED AFFROVAL DRAWING						
DISTRIBUTOR'S NAME:					P.O.# X			
		ESTIL MANUFAC	W.O.# X					
	DRAW	^{/N BY:} B.NOTHNAGEL	DATE: 9/1	5/2015	SALES: X			
7	REFER	ENCE: X		SCALE: 1:25				
	TOUG	ED LEAD TIME: X	QUOTE #		44-007-469			