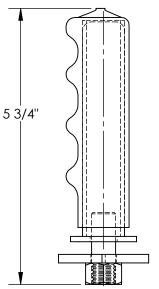
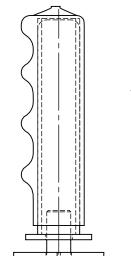
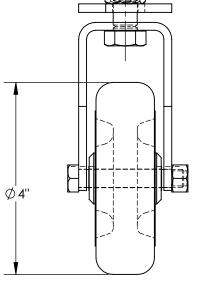
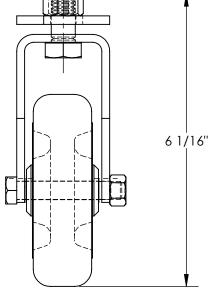
WHEEL AND HANDLE KIT (BTA #13 & #14) - WHHDL-BTA-1314 APPROX WEIGHT: 10.67 lbs. DOES NOT INCLUDE WEIGHT OF POWER OR PACKAGING!!! ***ANY ADDITIONS, DELETIONS, OR OMISSIONS MUST BE CORRECTED ON THIS DRAWING AS THIS DRAWING WILL BE CONSIDERED ALL INCLUSIVE*** 2 11/16" 1 7/8'









ALL GRAPHICS PROVIDED ARE FOR REFERENCE ONLY. IF CERTAIN DIMENSIONS ARE CRITICAL PLEASE VERIFY THOSE DIMENSIONS WITH YOUR SALESPERSON

STANDARD FEATURES

MODEL NUMBER IS WHHDL-BTA-1314

USED ON THESE DOCKBOARD MODELS: BTA-05006072 BTA-06006078 BTA-08006054 BTA-05006078 BTA-06006084 BTA-08006060 BTA-05006084 BTA-06006648 BTA-08006066 BTA-05006660 BTA-06006660 BTA-08006072 BTA-05007260 BTA-06007248 BTA-08006078 BTA-05007848 BTA-06007260 BTA-08006648 BTA-05007860 BTA-06007848 BTA-08006660 BTA-05008448 BTA-06007860 BTA-08007248 BTA-05008460 BTA-06008448 BTA-08007260 BTA-06006048 BTA-06008460 BTA-08007848 BTA-06006054 BTA-08005448 BTA-08007860 BTA-06006060 BTA-08005460 BTA-08008448 BTA-06006066 BTA-08006042 BTA-08008460 BTA-06006072 BTA-08006048 AND ALL BTA MODELS OF 10,000 LB. CAP. OR HIGHER.

OVERALL WIDTH IS 2 1/2" OVERALL HEIGHT IS 6 1/16"

SPECIAL FEATURES NONE

		DIMENSION '	TOLERANCE ± 1/4"
A P P R O V A	I, THE UNDERSIGNED, AGREE THAT THE PRODUCT AS REPRESENTED SATISFIES DESIGN AND DIMENSION REQUIREMENTS. I ALSO ACKNOWLEDGE MY DUTY TO CONFIRM PRODUCT AND INSTALLATION COMPLIANCE WITH ALL APPLICABLE FEDERAL, STATE AND LOCAL REGULATIONS AND STANDARDS. UNITS REQUIRING APPROVAL DRAWINGS OR MODIFIED ARE NON-RETURNABLE [] As drawn [] As marked		
L	Signed:		_Date:
	Printed Name:		
	LEAD TIME WILL START U	PON RECEIPT OF SIGNED	APPROVAL DRAWING
DISTRIBUTOR'S NAME:			P.O.# X
VESTIL MANUFACTURING			W.O.# X
DRAWN BY: M.WILSON DATE: 11/15/12			SALES: X
REFERENCE: X SCALE: 1:2			FILE NAME:
QUOTED LEAD TIME: X QUOTE #			11-007-122